# **Student Engagement Survey for Secondary Students: Calvin A. Hunsinger School**

Results

2022-2023 School Year





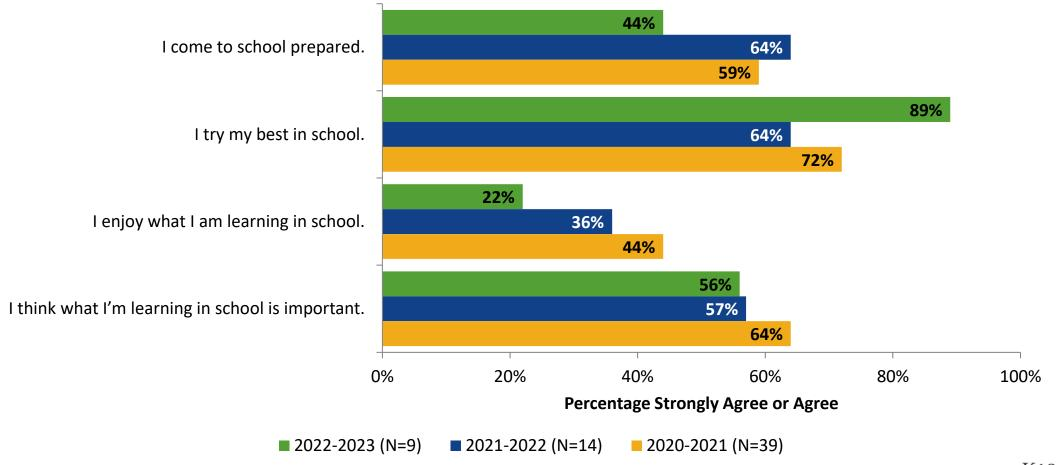
# **Overall Engagement**

**Overall Engagement** 



#### **Overall Engagement: Comparison Over Time**

Please rate how strongly you agree or disagree with the following statements.

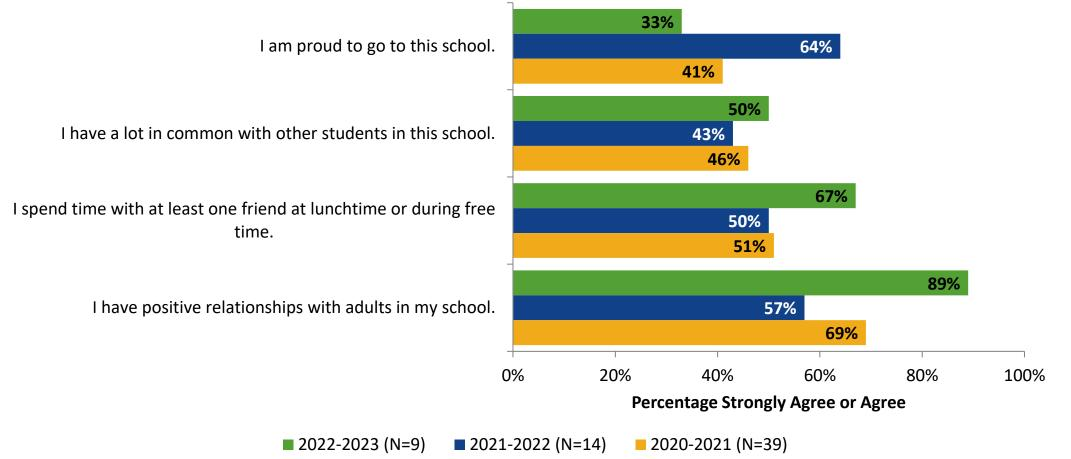


<sup>3</sup> Answer options: Strongly Agree, Agree, Neither Agree nor Disagree, Disagree, Strongly Agree



## **Overall Engagement: Comparison Over Time (Continued)**

Please rate how strongly you agree or disagree with the following statements.



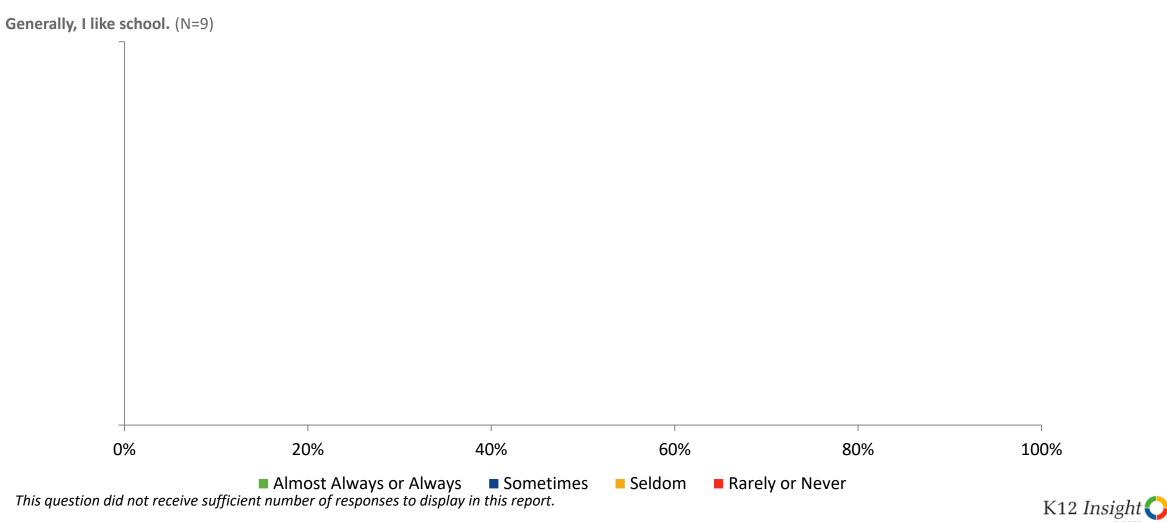
Answer options: Strongly Agree, Agree, Neither Agree nor Disagree, Disagree, Strongly Agree

4



## **Like School**

How frequently do you feel the following statement is true?



© 2023

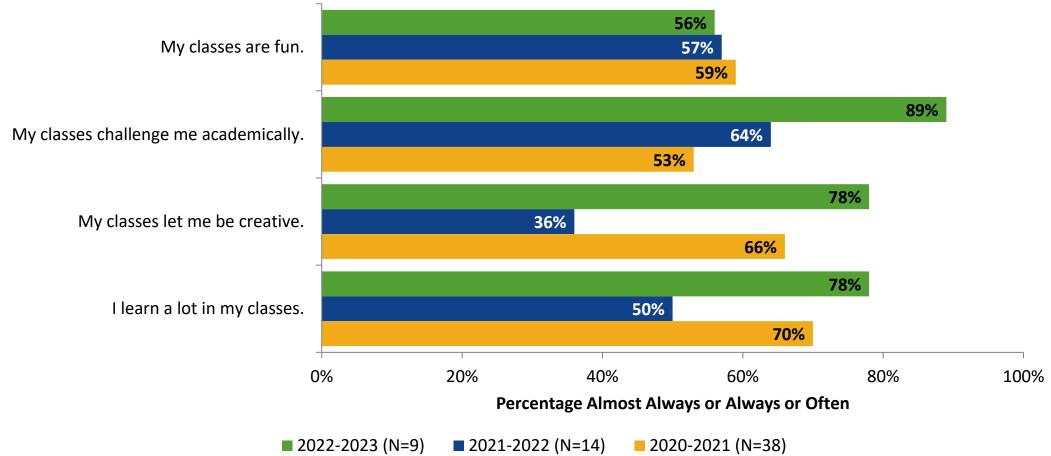
## **Class Experience**

**Class Experience** 



# **Class Experience: Comparison Over Time**

How frequently do you feel the following statements are true?



Answer options: Almost Always/Always, Often, Seldom, Rarely/Never

7

K12 Insight 🔿

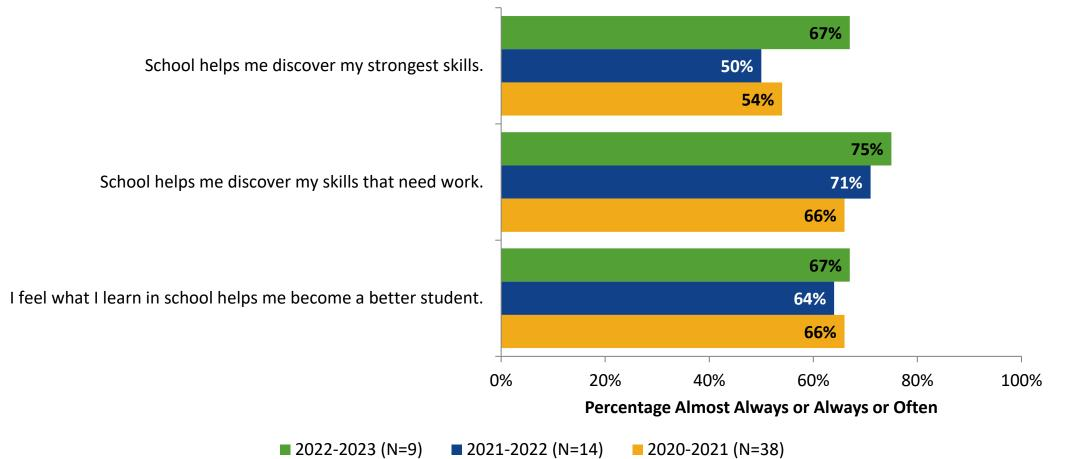
## **Student Experience**

**Student Experience** 



#### **Student Experience: Comparison Over Time**

How frequently do you feel the following statements are true?



Answer options: Almost Always/Always, Often, Seldom, Rarely/Never

9



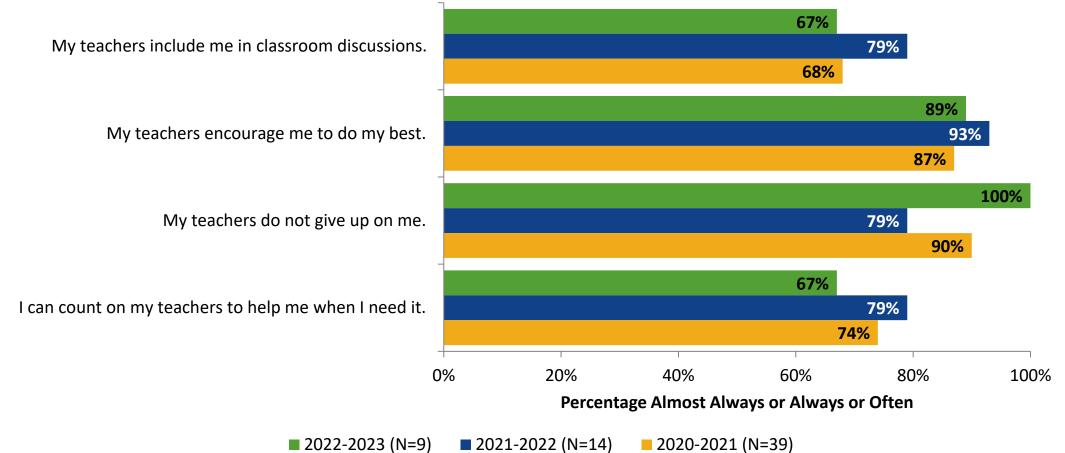
## **Academic Support**

Academic Support



## **Academic Support: Comparison Over Time**

How frequently do you feel the following statements are true?



<sup>11</sup> Answer options: Almost Always/Always, Often, Seldom, Rarely/Never



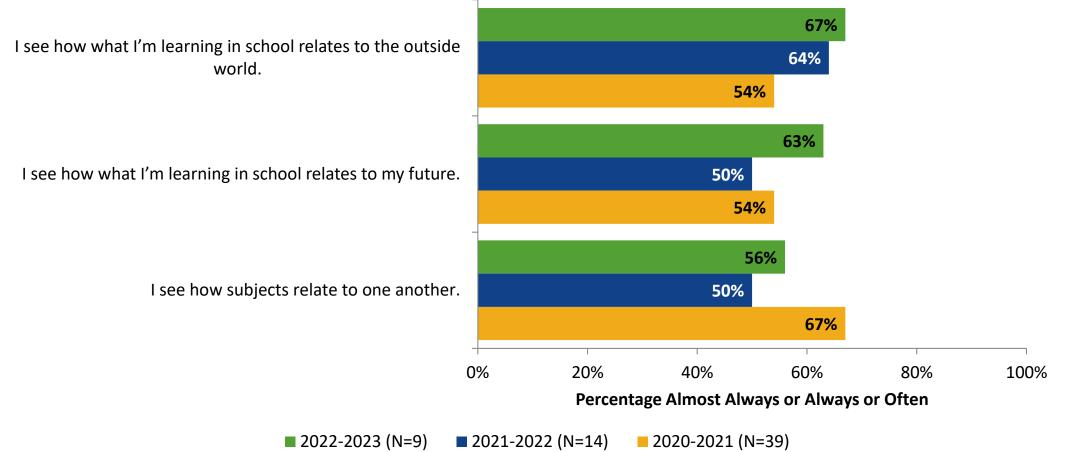
#### Relevance

Relevance



## **Relevance: Comparison Over Time**

How frequently do you feel the following statements are true?



<sup>13</sup> Answer options: Almost Always/Always, Often, Seldom, Rarely/Never



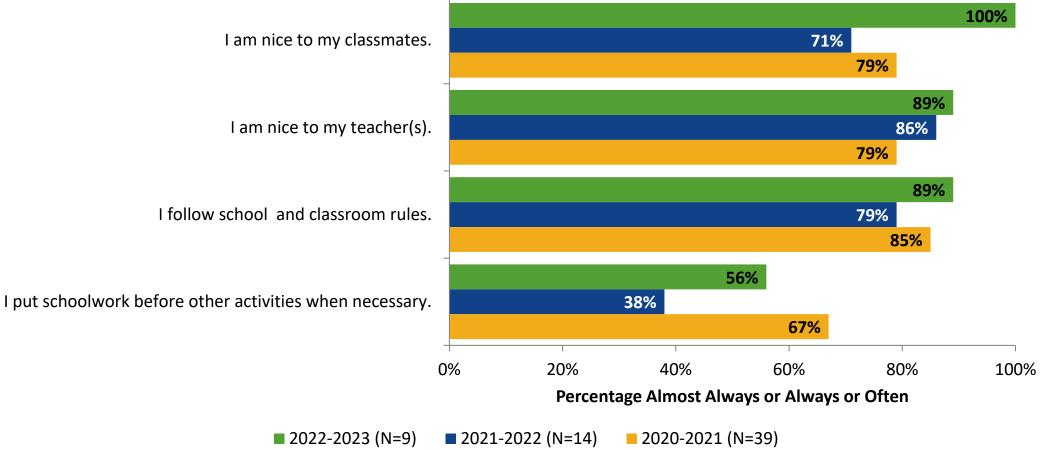
#### Self-Management

Self-Management



## **Self-Management: Comparison Over Time**

How frequently do you feel the following statements are true?



<sup>15</sup> Answer options: Almost Always/Always, Often, Seldom, Rarely/Never



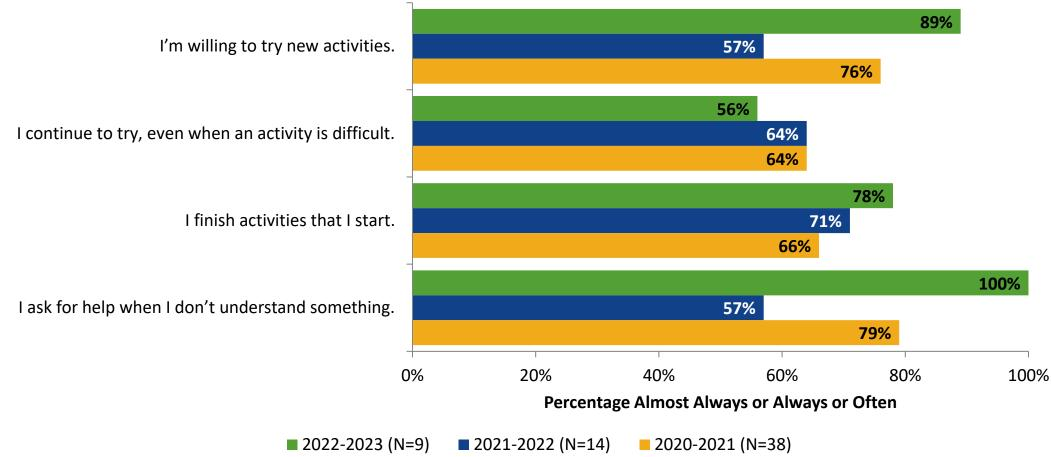
#### Grit

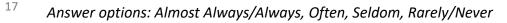
Grit



## **Grit: Comparison Over Time**

How frequently do you feel the following statements are true?





K12 Insight 🔿

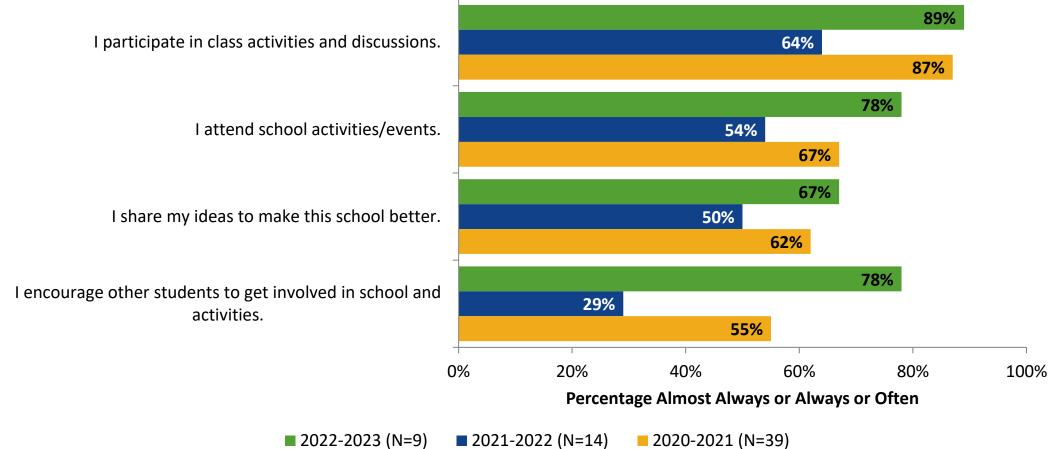
#### Involvement

Involvement



#### **Involvement: Comparison Over Time**

How frequently do you feel the following statements are true?



<sup>19</sup> Answer options: Almost Always/Always, Often, Seldom, Rarely/Never



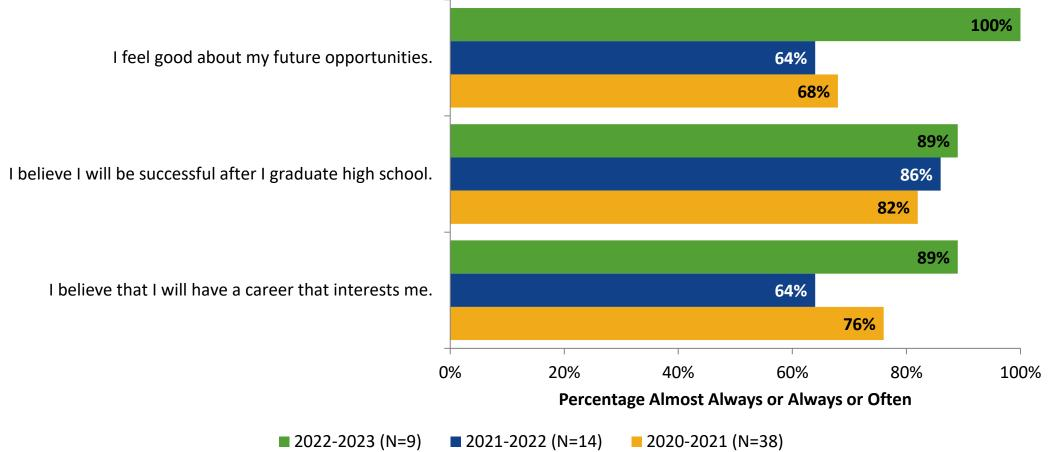


**Future Goals** 



## **Future Goals: Comparison Over Time**

How frequently do you feel the following statements are true?



<sup>21</sup> Answer options: Almost Always/Always, Often, Seldom, Rarely/Never



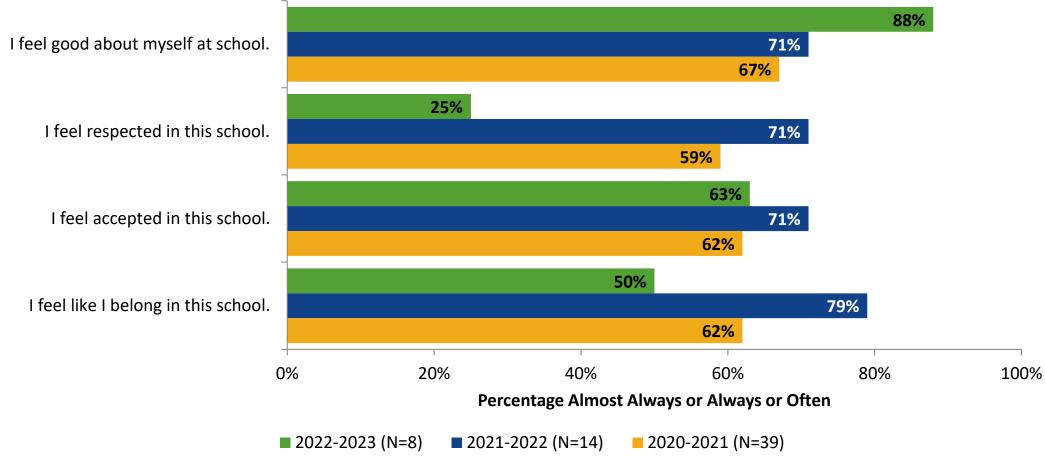
#### Acceptance

Acceptance



## **Acceptance: Comparison Over Time**

How frequently do you feel the following statements are true?



<sup>23</sup> Answer options: Almost Always/Always, Often, Seldom, Rarely/Never



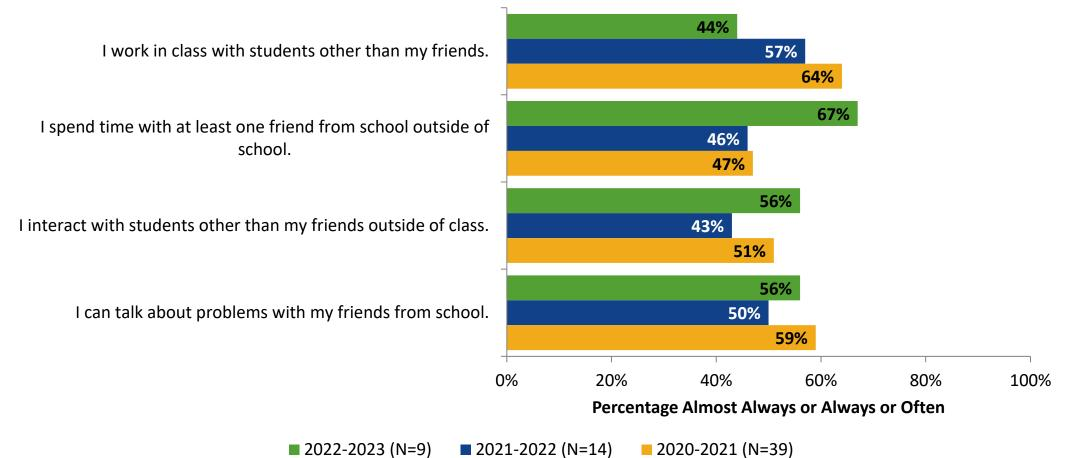
## **Relationships with Peers**

**Relationships with Peers** 



### **Relationships with Peers: Comparison Over Time**

How frequently do you feel the following statement are true?



Answer options: Almost Always/Always, Often, Seldom, Rarely/Never

25



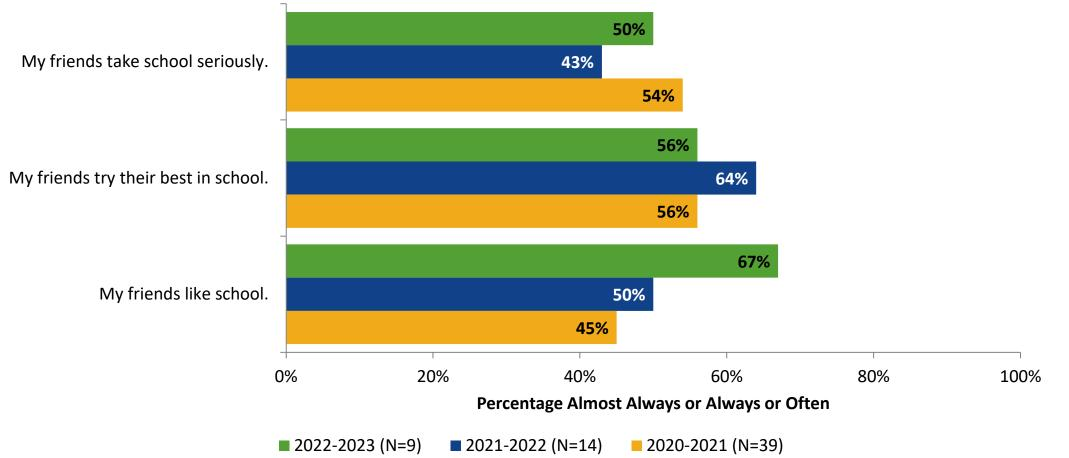
## **Perceptions of Peers**

**Perceptions of Peers** 



## **Perceptions of Peers: Comparison Over Time**

How frequently do you feel the following statements are true?



Answer options: Almost Always/Always, Often, Seldom, Rarely/Never

27

K12 Insight 🔿

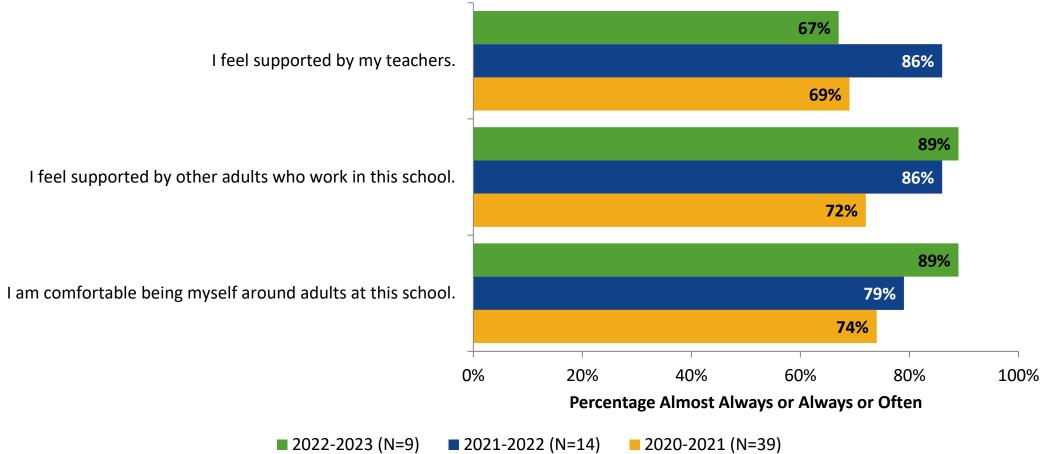
# **Relationships with Adults in School**

**Relationships with Adults in School** 



#### **Relationships with Adults in School: Comparison Over Time**

How frequently do you feel the following statements are true?

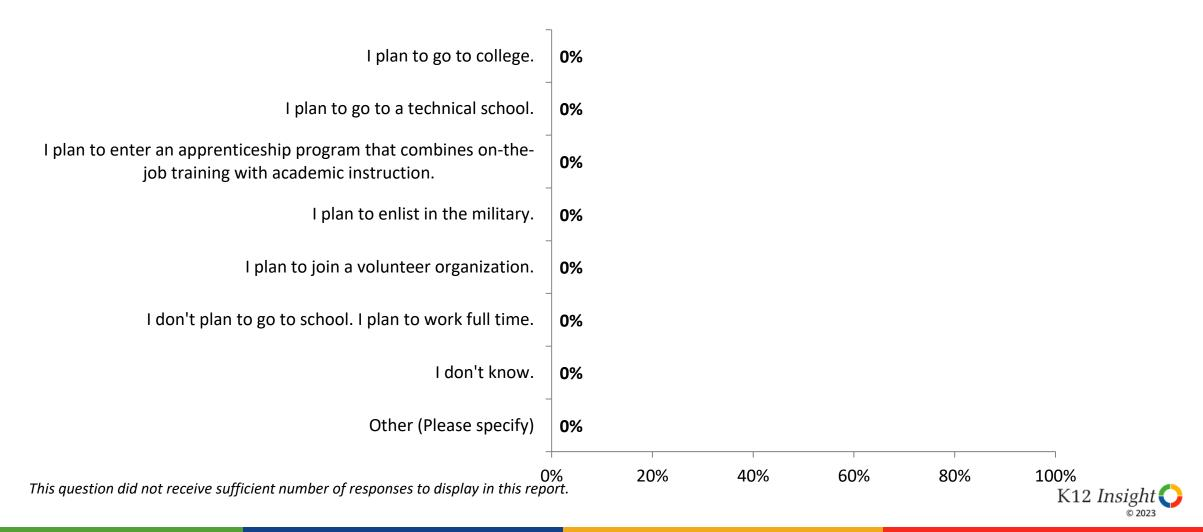


<sup>29</sup> Answer options: Almost Always/Always, Often, Seldom, Rarely/Never



# **After High School Plans**

Which of the following best describes your plans for after high school? (N=9)



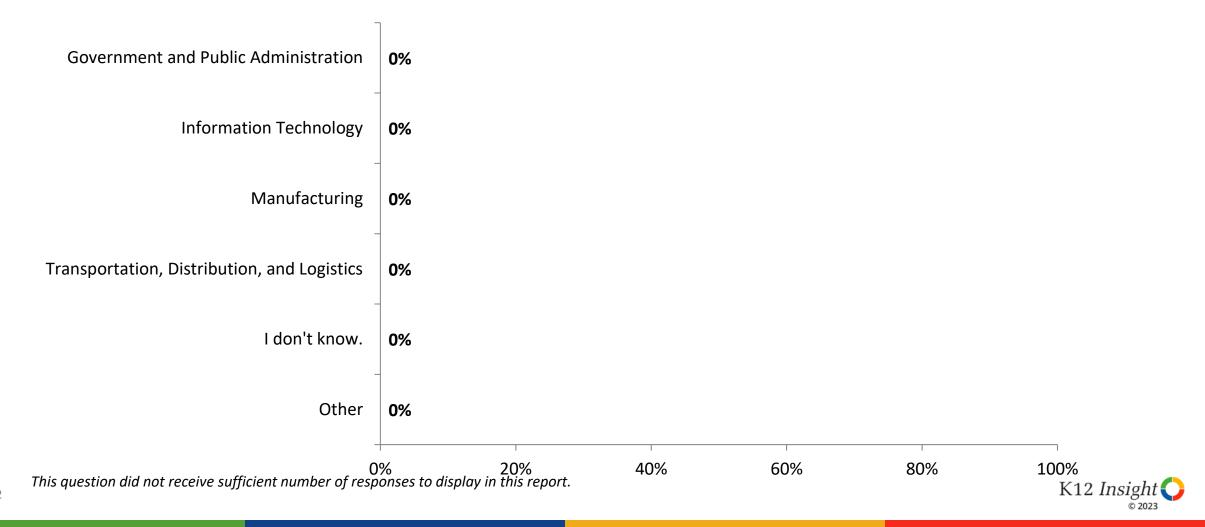
## **Career Fields**

Which of the following career fields do you plan to pursue? (N=9)

0 This question did not receive sufficient number of responses to dis	% 209 olay in this report.	%	40%	60%	80%	100% K12 <i>Insight</i> © 2023
-	· · · · · · · · · · · · · · · · · · ·	- /	1	1	1	
Marketing	0%					
Hospitality and Tourism	0%					
Finance	0%					
Education and Training	0%					
Human Services	0%					
Architecture and Construction	0%					
Agriculture, Food, and Natural Resources	0%					
Law, Public Safety, Corrections, and Security	0%					
Business Management and Administration	0%					
Health Science	0%					
Science, Technology, Engineering, and Mathematics	0%					
Arts, Audio/Video Technology, and Communications	0%					
-	7					

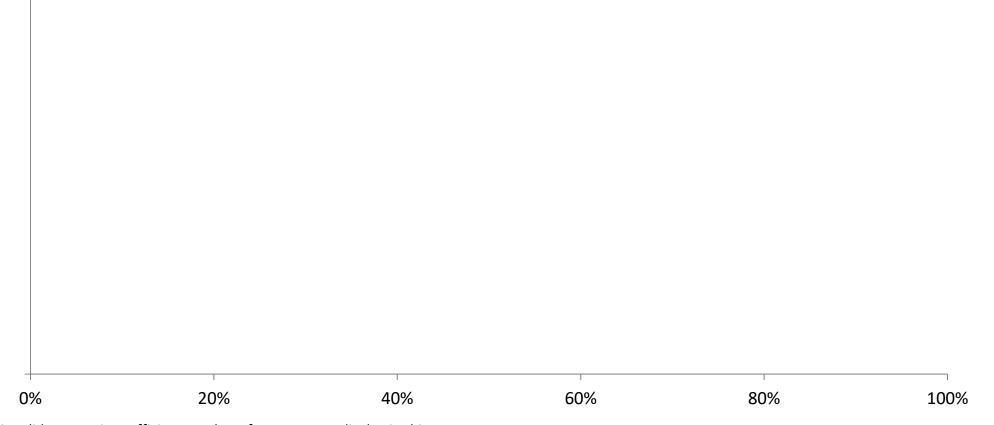
# **Career Fields (Continued)**

Which of the following career fields do you plan to pursue? (N=9)



#### **Net Promoter Score**

If you had a family member or friend moving to the area, how likely are you to recommend your school to them? (N=8)



• This question did not receive sufficient number of responses (gispo) in the assives (7-8) = Detractors (0-6)

• Notes: The scores are clustered into Promoters, Passives, and Detractors, based on the rating. Passives represent individuals who do not have an

unequivocal opinion about their school or district.

33

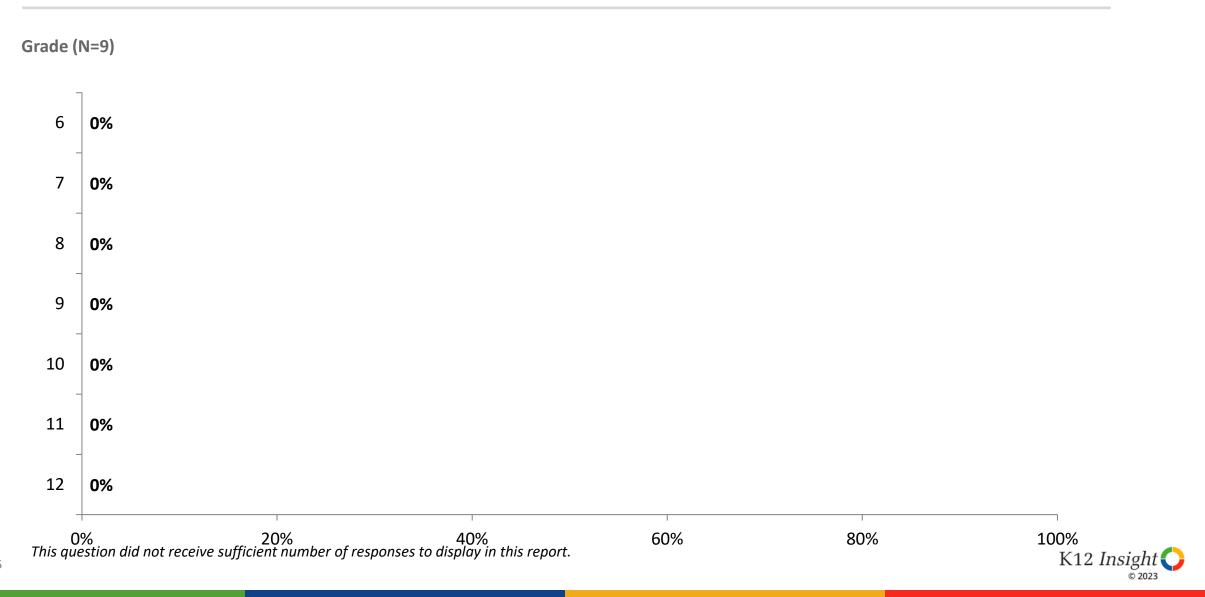
K12 Insight 🔾

#### **Impact on Net Promoter Score**

How do each of the following impact the score you gave above?



#### Grade



#### **End of Presentation**



Follow us on Twitter: @k12insight

www.k12insight.com